

# AGENDA CITY OF CEDAR FALLS, IOWA COMMITTEE OF THE WHOLE TUESDAY, JANUARY 19, 2021 5:50 PM AT CITY HALL VIA VIDEO CONFERENCE

To protect against the spread of the COVID-19, the meeting will be held via video conference. The public may access/participate in the meeting in the following ways:

- a) By dialing the phone number +13126266799 or +19292056099 or +12532158782 or +13017158592 or
- +13462487799 or +16699006833 and when prompted, enter the meeting ID (access code) 962 7287 1738.
- b) iPhone one-tap: +13126266799,,96272871738# or +19292056099,,96272871738#
- c) Join via smartphone or computer using this link: https://zoom.us/j/96272871738.
- d) View the live stream on Channel 15 YouTube using this link: https://www.youtube.com/channel/UCCzeig5nIS-dIEYisqah1uQ (view only).
- e) Watch on Cedar Falls Cable Channel 15 (view only).

To request to speak when allowed on the agenda, participants must click "Raise Hand" if connected by smartphone or computer, or press \*9 if connected by telephone. All participants will be muted by the presiding officer when not actually speaking.

#### Call to Order by the Mayor

- Community Development Block Grant (CDBG) Sidewalk Infill Project.
   (15 Minutes, Community Development Director Stephanie Houk Sheetz)
- <u>2.</u> FY22 Budget presentation.(45 Minutes, Finance and Business Operations Director Jennifer Rodenbeck)

### 2021 Sidewalk Infill Project

Community Development Block Grant (CDBG)

#### Committee of the Whole Meeting

January 19, 2021



#### CDBG FFY19-23 Consolidated Plan

- · Adopted June 1, 2020
- 5-year plan, developed through community engagement
- Budget outline for CDBG funds \$1,637,464 (over 5 years)
  - Rehabilitation projects \$374,320
  - Code enforcement \$51,750
  - Service agencies \$189,800
  - · Neighborhood Accessibility \$133,499
  - Neighborhood Recreational Amenities \$158,120
  - Demolition & Clearance \$10,000
  - Administration \$253,464



#### CDBG FFY20 Annual Action Plan

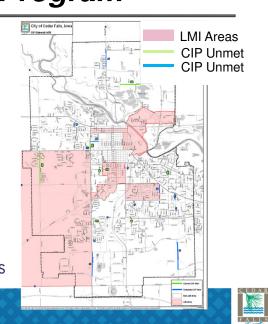
• Adopted July 6, 2020:

Activity	Amount	Percentage
Maintain Existing Affordable Housing: Owner	\$ 11,000	4%
Occupied Rehabilitation		
Prevent Homelessness Through Agency and	\$ 40,966	15%
Organizational Support (Service Agencies)		
Neighborhood Recreational Amenities (i.e. Parks,	\$ 166,523	61%
Playgrounds, Trees) → Neighborhood		
Accessibility Improvements		
CDBG Planning and Administration	\$ 54,622	20%
FFY20 Total	\$ 273,111	100%



#### CDBG Sidewalk Program

- · Low-Moderate Income (LMI) areas
- · Capital Improvement Plan (CIP)
- · Safe Routes to School



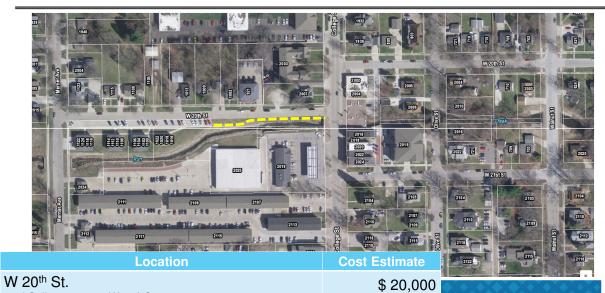


### 2021 Sidewalk Project (FFY20)

Location	Reference	Cost Estimate
W 20 <sup>th</sup> St. 350' College to 1016 W 20 <sup>th</sup> St.	Low-Moderate Income & CIP 105	\$ 20,000
Tucson Dr. Idaho Rd. to Orchard Dr. on the East side of street.	Low-Moderate Income & Safe Routes to School	\$ 75,000
Walnut St. West 20th St. to West 21st St. on both sides of street	Low-Moderate Income (gap in sidewalk)	\$ 23,000
W 3 <sup>rd</sup> St. Francis St. to Hudson Road on North side of street.	Low-Moderate Income (gap in sidewalk)	\$ 31,000
		\$ 149,000

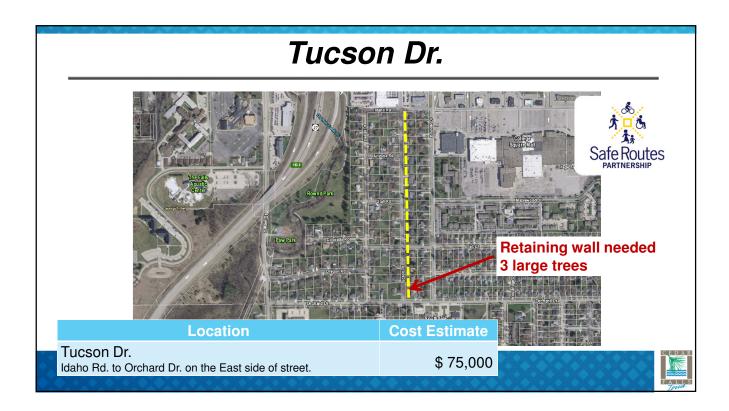


### W. 20th St. (CIP 105)



350' College to 1016 W 20th St.

FALLS





#### Walnut St.



Location

**Cost Estimate** 

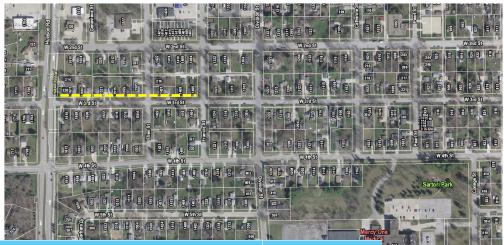
Walnut St.

West 20th St. to West 21st St. on both sides of street

\$ 23,000



#### W 3rd St.



Location

**Cost Estimate** 

W 3rd St.

Francis St. to Hudson Road on North side of street.

\$31,000



#### Recommended CDBG Project

Location	Cost Estimate
W 20 <sup>th</sup> St. (CIP 105) 350' College to 1016 W 20 <sup>th</sup> St.	\$ 20,000
Tucson Rd. Idaho Rd. to Orchard Dr. on the East side of street.	\$ 75,000
Walnut St. West 20th St. to West 21st St. on both sides of street	\$ 23,000
W 3 <sup>rd</sup> St. Francis St. to Hudson Road on North side of street.	\$ 31,000
	\$ 149,000



#### Next Steps

- 1. Develop construction documents early 2021
- 2. Notify neighborhoods of the project early 2021
- 3. Public bidding & contract March 2021
- 4. Start construction April 2021
- 5. Complete construction September 2012



#### Recommendation

Motion to proceed with next steps on the recommended 2021 CDBG sidewalk infill project:

W 20th St.

350' College to 1016 W 20th St.

Tucson Rd.

Idaho Rd. to Orchard Dr. on the East side of street.

Walnut St.

West 20th St. to West 21st St. on both sides of street

W 3rd St

Francis St. to Hudson Road on North side of street.







# FY 22 Budget Presentation -City Council Committee Jan. 19, 2021



### **BUDGET PROCESS**

(Starts early and several steps to get to tonight)

- October/November: Departments submit their budget requests to Finance.
- November: City Council holds goal setting session that outlines budget goals (cash reserves, budget limits, TIF, CIP, debt, and priorities)
- December: TIF certification



### **BUDGET PROCESS - con't**

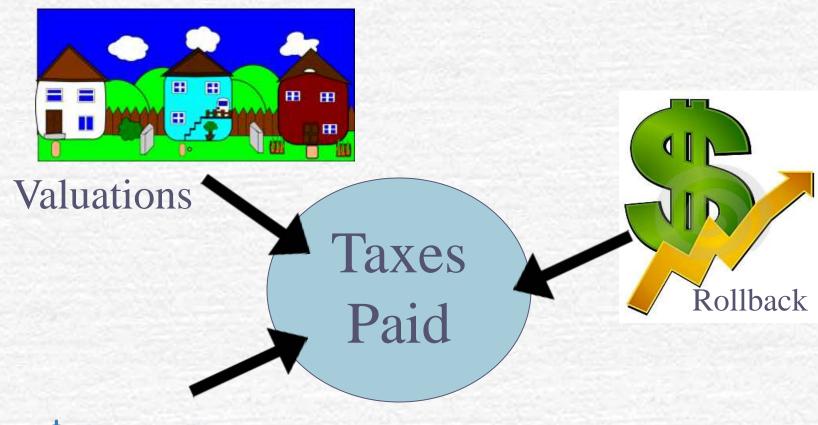
- January: CIP approved
- January: Black Hawk County certifies valuations & Finance finalizes revenues
- February: City Council holds Public Hearings on Maximum Levy Dollars & Budget.
- Budget filed with County & State of Iowa



# BUDGET – New Requirements

- New Budget Process starting last year (SF634)
- Additional Hearing showing % increase if more than 2% need a super majority vote
- New Resolution establishing max property tax levy dollars posted on website and social media
- ✓ Continue to still have the budget adoption hearing as well – 2 hearings in total
- New deadline of March 31st





**\$Tax Rate** 





**Valuations** 

Taxes Paid

(Set by County)



### **Property Valuations - Assessed**

- Assessed (100% Value) Valuations increased \$74 Million or 2.2%
- Residential

- \$ 50 million
- Commercial/Industrial \$ 34 million


Multi-Residential

- \$ (10) million
- Assessed Valuation = \$ 74 million

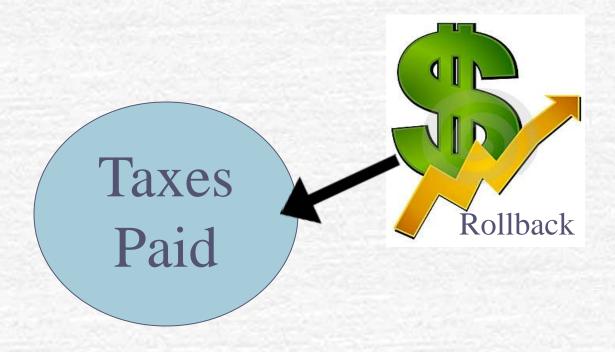


# Property Valuations – (Revaluation by the County)

There were no county across the board revaluations for FY22

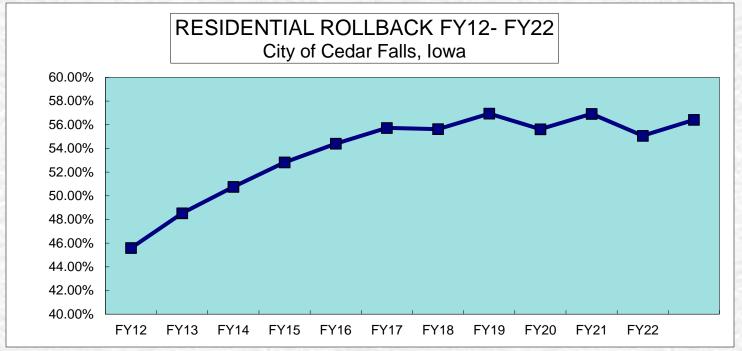






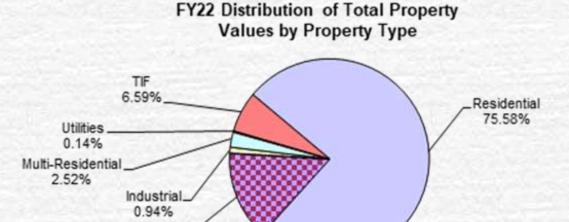
(Set by State)





- Rollback factor for FY22 is 56.41% (FY21=55.07%)
- Fluctuating over the last few years up and down.
- When residential rollback goes up, broken tax burden shifts back to residential.

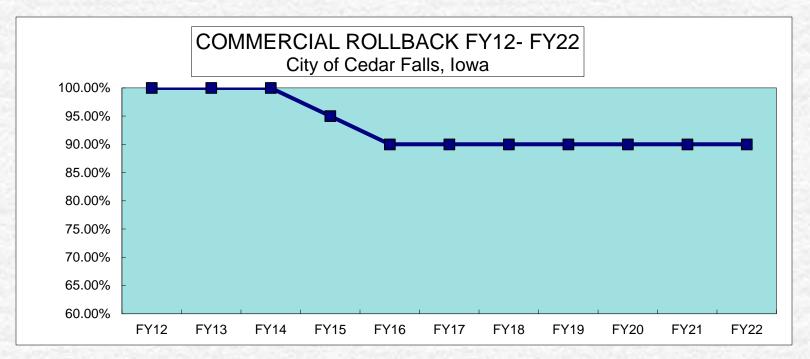




Commercial 14.23%

 Cedar Falls is over 75% Residential so any changes in the rollback factor has a major impact.





Rollback will be same for FY22 as FY21 at 90%.



### **Backfill Funding**

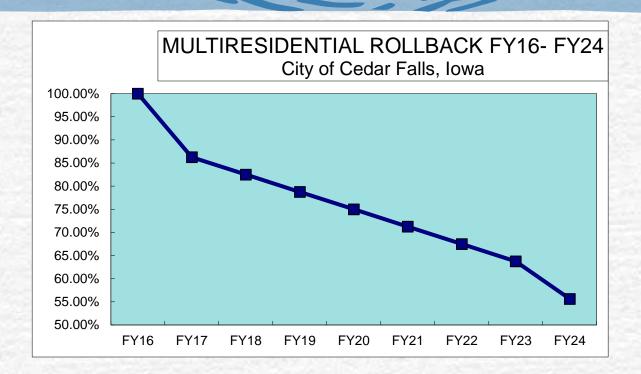
FY15 \$293,092 FY16 \$591,530

FY17 \$609,714 FY18 \$596,446 FY19 \$568,636 FY20 \$574,380

FY21 \$598,520

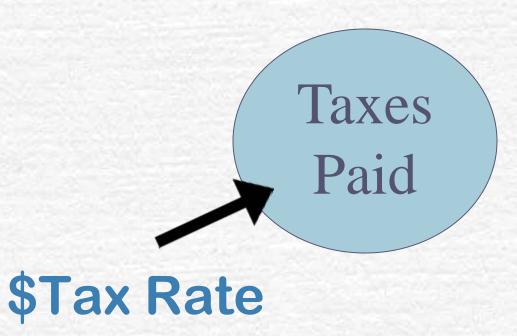
- After FY17, the backfill was not guaranteed
- FY18 FY22 budgets do not include any backfill revenue, but if received will be used for one-time capital project





- 8-year Phase in until reaches residential rollback.
- 71.25% for FY21 and 67.50% for FY22.
- In FY22 there was a loss in multi-residential assessed value in addition to the loss in the rollback.







# FY21 \$11.43



Decrease of 5 cents



Fiscal	Tax
<u>Year</u>	Rate
2015	11.81
2016	11.53
2017	11.22
2018	11.13
2019	11.22
2020	10.95
2021	11.43
2022	11.38

• The rate tends to increase/decrease along with the rollback changes.



#### Property Tax Rate (FY21) 20 Largest Iowa Cities

City	FY21 Tax Rate	2010 Population	Abbre- viation
Ankeny	10.00	54,598	AN
Dubuque	10.14	57,637	DU
Ames	10.15	58,965	AM
Urbandale	10.16	39,463	UR
West Des Moines	10.99	56,609	WDM
Cedar Falls	11.43	39,260	CF
Bettendorf	12.80	33,217	BE
Marion	14.22	34,768	MR
Mason City	14.39	28,079	MC
Sioux City	14.90	82,684	SC
Marshalltown	15.38	27,552	MA
Cedar Rapids	15.66	126,326	CR
Clinton	15.69	26,885	CL
lowa City	15.77	67,862	IC
Burlington	16.34	25,663	BU
Des Moines	16.61	204,220	DM
Davenport	16.78	99,687	DA
Council Bluffs	18.26	62,230	СВ
Waterloo	18.44	68,406	WA
Fort Dodge	20.17	25,206	FD
Average	14.41		



### **Property Tax Effect – FY22**

Percentage Change	Ψ	1.98%	Ψ	-0.44%	Ψ	-0.44%	Ψ	-5.68%
<b>Change in Taxes Paid</b>	\$	12.44	\$	(22.50)	\$	(45.00)	\$	(231.19)
(Projected)								
FY22 Taxes Paid	\$	641.94	\$	5,121.00	\$	10,242.00	\$	3,840.75
FY22 Tax Rate		11.380		11.380		11.380		11.380
Rollback Value	\$	56,409	\$	450,000	\$	900,000	\$	337,500
FY22 Rollback		56.41%		90.00%		90.00%		67.50%
Assessed Value	\$	100,000	\$	500,000	\$	1,000,000	\$	500,000
Revaluation		0.00%		0.00%		0.00%		0.00%
FY22 Value	\$	100,000	\$	500,000	\$	1,000,000	\$	500,000
FY21 Taxes Paid	\$	629.50	\$	5,143.50	\$	10,287.00	\$	4,071.94
FY21 Tax Rate		11.430		11.430		11.430		11.430
Rollback Value	\$	55,074	\$	450,000	\$	900,000	\$	356,250
FY21 Rollback		55.07%		90.00%		90.00%		71.25%
Assessed Value	\$	100,000	\$	500,000	\$	1,000,000	\$	500,000
	<u>Re</u>	<u>esidential</u>	<u>C</u>	<u>ommercial</u>		<u>Industrial</u>	Mult	i-Residential



### **Property Tax Effect - FY21**

Percentage Change		1.00%		4.38%		4.38%		-0.84%
Change in Taxes Paid	\$	6.25	\$	216.00	\$	432.00	\$	(34.31)
(i rojected)								
(Projected)		020.00		3,1.13.00	_	. 5,2566	_	.,001
FY21 Taxes Paid	\$	629.50	\$	5,143.50	\$	10,287.00	\$	4,071.94
FY21 Tax Rate		11.430		11.430		11.430		11.430
Rollback Value	\$	55,074	\$	450,000	\$	900,000	\$	356,250
FY21 Rollback		55.07%		90.00%		90.00%		71.25%
Assessed Value	\$	100,000	\$	500,000	\$	1,000,000	\$	500,000
Revaluation		0.00%		0.00%		0.00%		0.00%
FY21 Value	\$	100,000	\$	500,000	\$	1,000,000	\$	500,000
FY20 Taxes Paid	\$	623.25	\$	4,927.50	\$	9,855.00	\$	4,106.25
FY20 Tax Rate		10.950		10.950		10.950		10.950
Rollback Value	\$	56,918	\$	450,000	\$	900,000	\$	375,000
FY20 Rollback		56.92%		90.00%	233	90.00%		75.00%
Assessed Value	\$	100,000	\$	500,000	\$	1,000,000	\$	500,000
	Re	<u>esidential</u>	<u>C</u>	<u>Commercial</u>		<u>Industrial</u>	Mult	<u>i-Residential</u>



### **Max Levy Resolution**

CITY NAME	NOTICE OF PUBLIC HEARING -PROPOSED PROPERTY TAX LEVY	CITY CODE
Cedar Falls	Fiscal Year July 1, 2021 - June 30, 2022	07-046

The City Council will conduct a public hearing on the proposed Fiscal Year City property tax levy as follows:

Meeting Date:	Meeting Time:	Meeting Location:

At the public hearing any resident or taxpayer may present objections to, or arguments in favor of the proposed tax levy. After adoption of the proposed tax levy, the Council will publish notice and hold a hearing on the proposed city budget.

City Web Site (if available):	City Telephone Number:				
owa Department of Management		Current Year Certified Property Tax 2020/2021	Budget Year Effective Property Tax 2021/2022**	Budget Year Proposed Maximum Property Tax 2021/2022	Annual % CHG
Regular Taxable Valuation	1	1,968,057,686	1,964,300,512	1,964,300,512	
Tax Levies:					
Regular General	2	\$15,941,267	\$15,941,267	\$15,910,834	
Contract for Use of Bridge	3	\$0	\$0		
Opr & Maint Publicly Owned Transit	4	\$429,920	\$429,920	\$442,820	
Rent, Ins. Maint. Of Non-Owned Civ. Ctr.	5	\$0	\$0		
Opr & Maint of City-Owned Civic Center	6	\$0	\$0		
Planning a Sanitary Disposal Project	7	\$0	\$0		
Liability, Property & Self-Insurance Costs	8	\$254,010	\$254,010	\$125,020	
Support of Local Emer. Mgmt. Commission	9	\$447,770	\$447,770	\$539,730	
Emergency	10	\$0	\$0		
Police & Fire Retirement	11	\$1,617,110	\$1,617,110	\$1,699,310	
FICA & IPERS	12	\$1,460,420	\$1,460,420	\$1,506,940	
Other Employee Benefits	13	\$1,165,670	\$1,165,670	\$976,150	
*Total 384.15A Maximum Tax Levy	14	\$21,316,167	\$21,316,167	\$21,200,804	-0.54%
Calculated 384.15A MaximumTax Rate	15	\$10.83107	\$10.85179	\$10.79306	









# FY22 Budget

- Continued to set aside capital replacement funds in the general fund in accordance with council directives.
- Continued to not utilize the full trust & agency levy amount for FY22 \$800,000 was not levied.
- Did not utilize the \$.27 Emergency Levy.



## FY22 Budget

- All projects in the FY22 column of CIP were incorporated into the FY22 budget.
- Continued to pay for a portion of debt service out of the \$8.10 levy.
- Used the EMA levy for emergency management costs and consolidated dispatch costs.



### **FY22 Salaries & Benefits**

- □Salary increases in accordance with union agreement (2%-3% range)
- □No increase in the health insurance contribution was budgeted
- ■No new positions were budgeted for FY22.



### **FY22 Salaries & Benefits**

- **IPERS** 
  - □FY21 9.44% remained the same for FY22.
  - □Formula shares cost increases between employee and employer



### **FY22 Salaries & Benefits**

### □411 Pension

□FY21 – 25.31% and increased to 26.18% for FY22. This cost plus increases in salaries and worker comp costs will cause the 411 property tax support to increase to \$1.7 million in FY22.



### **Hotel/Motel Tax Revenue**

- □ Budgeting to receive 50%□\$437,500 vs. \$875,000
- ☐ This impacts support for parks, cultural, and tourism
- Also has an impact on outside agency funding



#### **FY22 - Outside Agency Funding**

- □V & T Community Betterment Grants – 7 agencies for \$15,680.
- □ Economic Development Grants − 3 agencies for \$36,910, with no funds for facade improvements.



#### **FY22 - Outside Agency Funding**

- □Health Trust \$0.
- □Block Grant \$42,000.
- □Band funded at \$35,000 per their request. (Same as FY21).
- □MET 3.0% increase per their request. \$426,390 budgeted for FY22.



## FY22 - Budget Summary

- FY22 a balanced budget
- Less than a 2% (1.98%) property tax increase for residential
- Property tax decrease for commercial/industrial (.44%)
- Property tax decrease for multiresidential properties (5.68%)

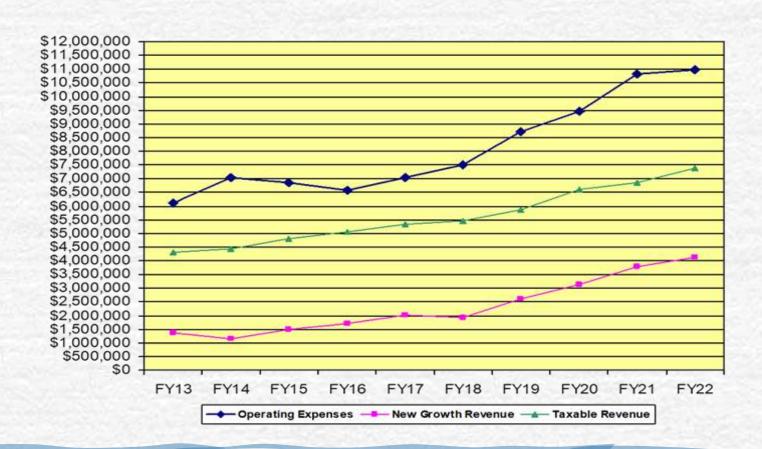


## FY22 - Budget Summary

- FY22 Budget setting a sound base looking forward.
- Continue to watch our growth in expenses compared to revenue.



# General Fund Operating Expenses vs. New Growth





# **Looking Forward**

- Multi-Residential Rollback
  - Phased in over 8 years. FY17 the rollback was 86.25% and now to 67.50% for FY22. Will eventually get to the same level as residential (56%)
  - Loss of revenue to General Fund
- Backfill not guaranteed for FY22



## **Looking Forward**

- Continue to watch the residential rollback factor
- Sewer and Stormwater rates will need to be monitored and rate increase studies performed
- Continue to watch revenue impacts due to COVID (RUT, H/M Tax, LOST, Rec)
- Health insurance costs



# Looking Forward — "Tools"

- Trust & Agency not levied at the maximum. However, does cause an increase in taxes when moved to T & A levy.
- Saved up capital replacement funds for capital projects
- Continue to save the TIF release for future economic development



# **Looking Forward — "Tools"**

- Debt service out of the general fund
- \$.27 Emergency Levy \$530,350
- CFU has committed to a financial partnership with the City



#### **Budget Schedule**

- ✓ Jan. 19<sup>th</sup> Set Public Hearing Date for Maximum Levy rate
- Jan. 20<sup>th</sup> Publish Maximum Levy rate
- Feb. 1<sup>st</sup> − Hold the Hearing for Maximum Levy dollars
- Feb. 1<sup>st</sup> Set Public Hearing Date for Approval of the Budget
- Feb. 15<sup>th</sup> Hold Public Hearing on Budget
- Certify Budget to County before deadline.



#### **FY22 Budget Actions**

- Motion to set the Maximum Tax Levy \$s for \$21,200,804 (for applicable levies)
  - This sets the max levy rate (for applicable levies) at \$10.79
  - However, total rate will be \$11.38







